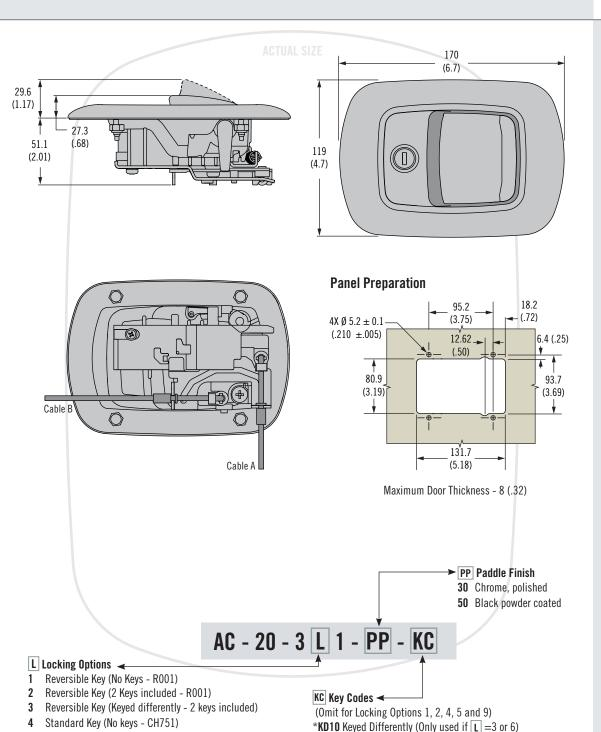
AC-20 Multi Point Actuator

Pull-to-open Paddle





- Single or multi-point actuation capability
- Compatible with a wide range of rotary latches
- Environmentally sealed





Material and Finish

Housing: Glass-filled nylon, black

Paddle: Zinc alloy, black powder coated or chrome plated

Installation Notes

Maximum tightening torque on supplied mounting nuts 3 N·m (27 in·lbf)

Notes

For lock core selection and a complete overview of the *SOUTHCO*® Key-Choice System see page 158

Can be configured with 1 or 2 cables, see page 272. Recommended cable type 7

Part Number

See table



Standard Key (2 Keys included - CH751)

Standard Key (Keyed differently - 2 keys included)

No Lock Plug installed (See notes for more information)

5

6

Other options available. For complete details on variety, part numbers, installation and specification, go to



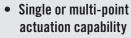
*MK10 Master Keyed Differently (Only used if L = 6)

*Supplied in multiples of 10 with 10 different key codes.



R3-22 Multi Point Actuator

Pull-to-open Paddle



- Compatible with a wide range of rotary latches
- Environmentally sealed

Material and Finish

Latch assembly: Zinc alloy, black or white powder coated or chrome plated. Mounting bracket: Steel, zinc plated

Installation Notes

Maximum tightening torque on mounting screws: 2 N•m (14 in•lbf)

Notes

For lock core selection and a complete overview of the *SOUTHCO*® Key-Choice System see page 158

Can be configured with 1 or 2 cables. Recommended cable type 7. Cable mounting brackets sold separately. (See page 275).

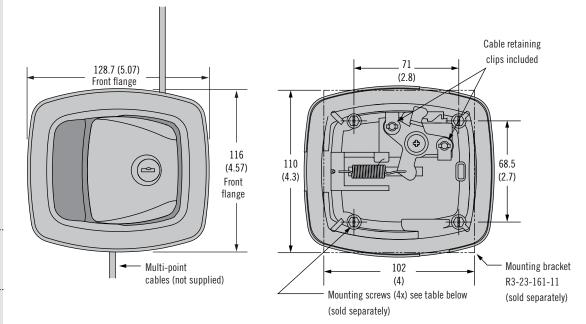
Part Number

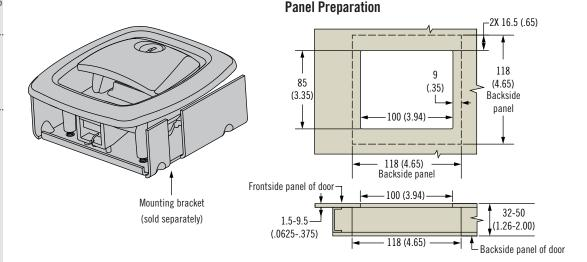
Order latch, bracket and mounting screws separately

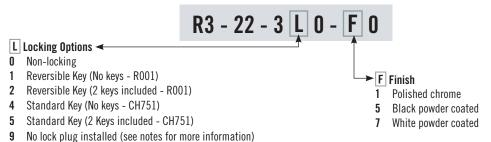
For latch see table

For mounting bracket, order part number R3-23-161-11

See table for mounting screws







Screws for Mounting Bracket Part Number R3-23-161-11			
Front Door Thickness	No. 8 Self Tapping Screw (order 4 per latch)		
1.5 (.062) - 4.8 (.187)	R3-23-250-01		
4.8 (.187) - 9.5 (.375)	R3-23-250-02		

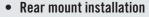






AC-10 Actuator

Large handle • Flush mount





- Single, multi-point or direct pull actuation capability
- Multiple key code options
- Non-Locking option

Material and Finish

Housing, handle, rotating linkage: glass-filled reinforced nylon, black

Threaded stud and cable bracket retainers: steel, zinc nickel

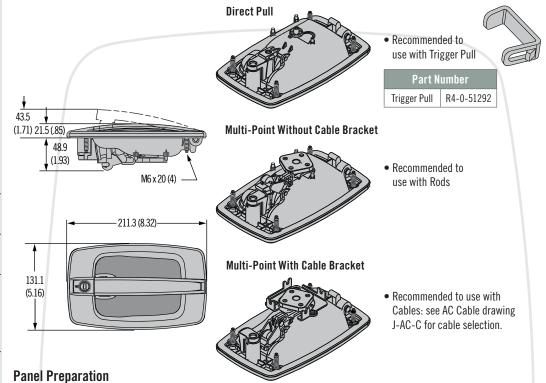
Housing and handle gaskets: adhesive backed foam, black

Installation Notes

Mounting nut (M6 x 1) not supplied. Installation torque of mounting nuts not to exceed 7 N•m (62 in-lbf)

Notes

AC-10 can only use snub end coupling (Type 6 or 7 cable).



 152.4 ± 0.3

 $(6 \pm .01)$

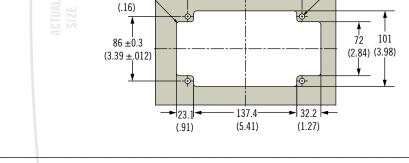
Part Number Selection

Notes:

For use with Rods / Cables, recommended Snap-in Retainer for Rotator Plate: Southco Part Number R4-0-43922. See Trade Drawing J-R4-0-43922 for more details and options.

For lock core selection, detailed key information and a complete overview of the *SOUTHCO*® Key-Choice System see PK Lock Cores section.

For unique key code options, please contact customer service.



S Actuation Style **←**

- 1 Single Point, Direct Pull
- 2 Multi-Point, without Cable Bracket
- 3 Multi-Point, with Cable Bracket

AC - 10 - S L 1 - 11 - KC

L Locking Options ◄

- 0 Non-Locking
- 1 Reversible key (No keys R001)
- 2 Reversible key (2 keys included R001)
- 3 Reversible key (keyed differently 2 keys included)

12X R4

- 4 Standard key (No keys CH751)
- 5 Standard key (2 keys included CH751)
- 6 Standard key (keyed differently 2 keys included)
- 9 No Lock Plug installed (See notes for more information)

KC Key Codes ←

4X Ø7 ±0.1

(Omit for Locking Options 0, 1, 2, 4, 5 and 9)

- *KD10 Keyed Differently (Only used if L = 3 or 6)
- *MK10 Master Keyed Differently (Only used if L = 6)

*Supplied in multiples of 10 with 10 different key codes.





AC-15 Actuator

Large Handle • Surface Mount

120 (4.7)

38.1

(1.50)

KC Key Codes

key codes.

(

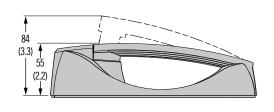
29.8

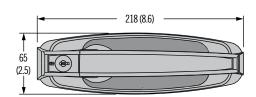
(1.17)

2.9 (.11)



Rear mount installationSurface mounting style





Trigger Pull

Actuator is recommended to use with Trigger Pull

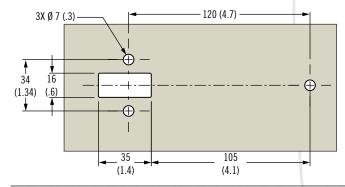


34

(1.3)

Part Number				
Trigger Pull	R4-0-51292			

Panel Preparation





L Locking Options ←

- **0** Non-Locking
- 1 Reversible key (No keys R001)
- 2 Reversible key (2 keys included R001)
- 3 Reversible key (keyed differently 2 keys included)
- 4 Standard key (No keys CH751)
- 5 Standard key (2 keys included CH751)
- 6 Standard key (keyed differently 2 keys included)
- 9 No Lock Plug installed (See notes for more information)



- Multiple key code of
- Non-locking option

Material and Finish

Housing, handle, linkage: glass-filled reinforced nylon, black

Threaded inserts: brass, natural

Housing and handle gaskets:

adhesive backed foam, black

Installation Notes

Mounting hardware (M6 x 1) not supplied. Recommended screw length=panel thickness + 10.0 (.39) Installation torque of mounting nuts not to exceed 7 N•m (62 in-lbf)

Part Number Selection

Notes:

For lock core selection, detailed key information and a complete overview of the *SOUTHCO*® Key-Choice System see PK Lock Cores section.

For unique key code options, please contact Southco.









(Omit for Locking Options 0, 1, 2, 4, 5 and 9)

*Supplied in multiples of 10 with 10 different

*KD10 Keyed Differently (Only used if L = 3 or 6)

*MK10 Master Keyed Differently (Only used if L =6)



AC-30 Multi Point Actuator

Push-Button

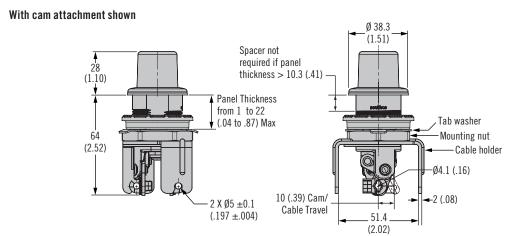
- Single or multi-point actuation capability
- Accommodates wide panel thickness
- Multiple key code options
- Single hole install

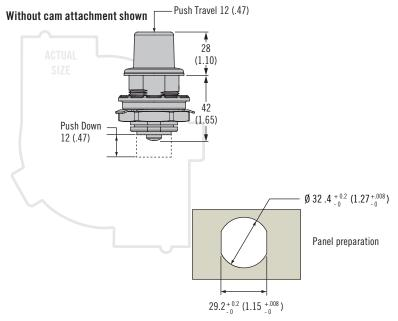
Material and Finish

Button: Nylon

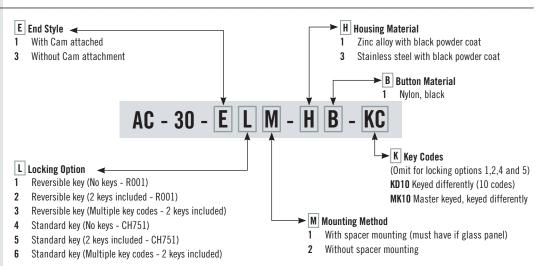
Housing: Zinc or Stainless steel

Lock Plug: Zinc Cam, Washer, Rivet: Stainless steel, passivated





Part Number Selection



Other options available. For complete details on variety, part numbers, installation and specification, go to



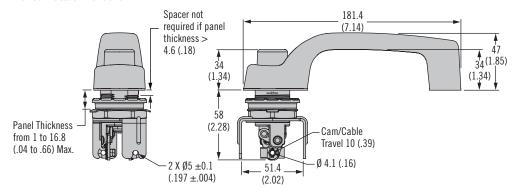
Dimensions in millimeters (inch) unless otherwise stated



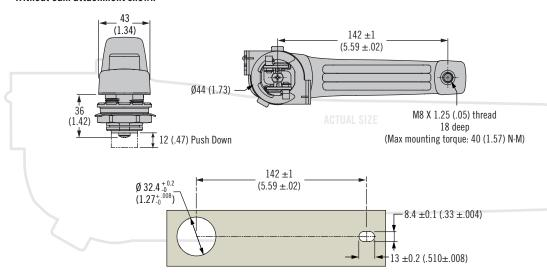
AC-40 Multi Point Actuator Push-Button Handle







Without cam attachment shown

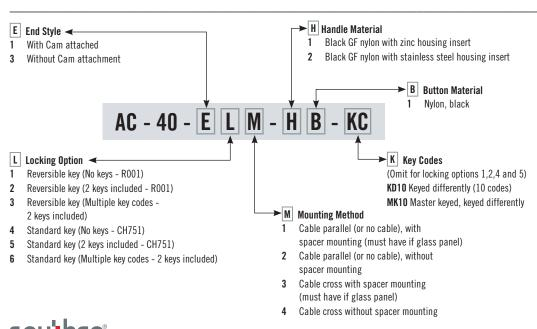


- Single or multi-point actuation capability
- Accommodates wide panel thickness
- Multiple key code options
- Easy Grip

Material and Finish

Button: Nylon Housing: Zinc Alloy or Stainless steel Lock plug: Zinc Alloy Cam, Washer, Rivet: Stainless steel, passivated

Part Number Selection



Other options available. For complete details on variety, part numbers, installation and specification, go to





Dimensions in millimeters (inch) unless otherwise stated



AC Single Point Actuator

T-handle

- Surface mount installation
- · Generous grip area
- Pull to activate

Material and Finish

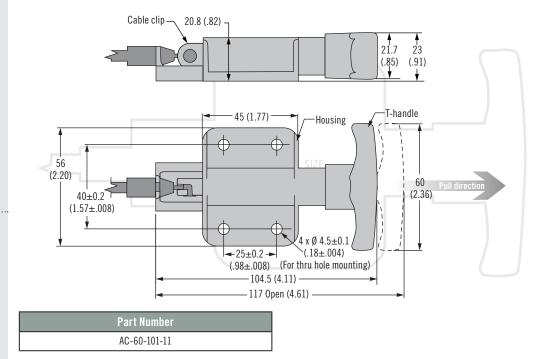
Housing: PC/ABS, black T-handle and slide: Glass-filled nylon, black Clip: Acetal, black

Spring: Stainless steel, passivated

Part Number

See table





AC Single Point Actuator

Plastic paddle and housing

- Front mount installation
- Flush
- Two cable mounting options

Material and Finish

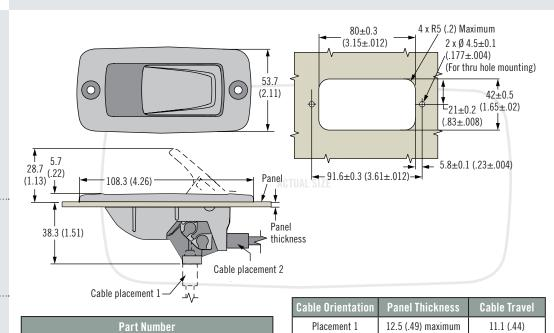
Paddle and housing: Glass-filled nylon, black Spring: Stainless steel, passivated

Part Number

See table

Other options available. For complete details on variety, part numbers, installation and specification, go to

www.southco.com/AC



Placement 2



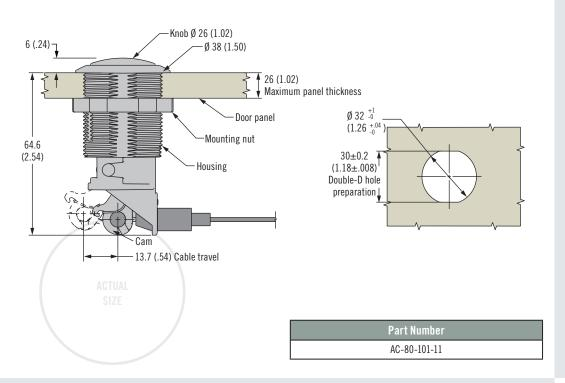
13.2 (.52)

16 (.63) maximum

AC-70-101-11

AC Single Point Actuator Push-button





- Flush
- Mounting hardware included

Material and Finish

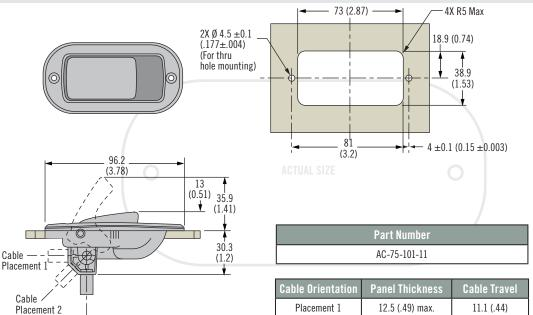
Push button and housing: PC/ABS, black Cam: Glass-filled nylon, black Spring: Stainless steel, passivated

Part Number

See table

www.southco.com/AC

AC Single Point Actuator Aluminum paddle and housing





Cable Placement 3

 Cable Orientation
 Panel Thickness
 Cable Travel

 Placement 1
 12.5 (.49) max.
 11.1 (.44)

 Placement 2
 16 (.63) max.
 13.2 (.52)

 Placement 3
 16 (.63) max.
 13.2 (.52)

Dimensions in millimeters (inch) unless otherwise stated



- Front mount installation
- Three cable mounting options
- Low profile
- Robust material

Material and Finish

Paddle and housing:
Aluminum, black powder coated

Notes

AC-75 can only use snub end coupling (Type 6 or 7 cable).

Part Number

See table





AC-50 Single Point Actuator

Squeeze handle

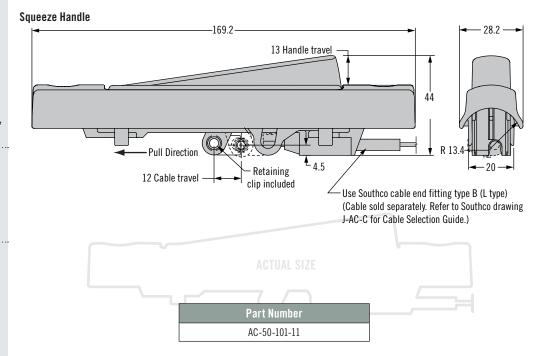
- Single actuation capability
- Accomodates tubular construction or rounded mounting surfaces

Material and Finish

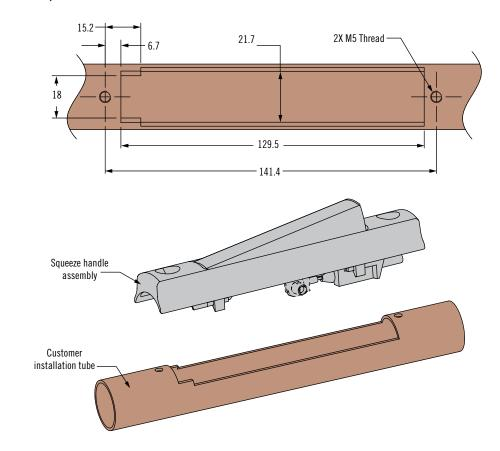
Housing, handle: Glass-filled nylon, black

Installation Notes

Installation torque of screws not to exceed 2 N•m maximum (Countersunk screws or rivets recommended)



Panel Preparation







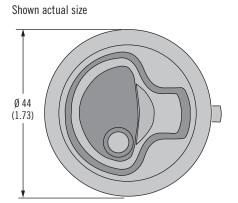
AC Single Point Actuators

Stainless Steel · M1 Style Actuator



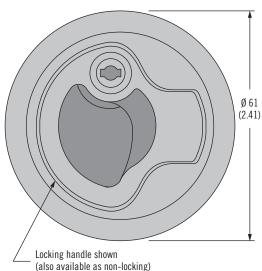


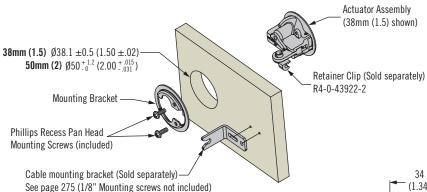




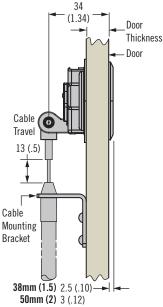
50mm (2")

Shown actual size





Size	Actuator Assembly	Part Number	Door Thickness	Cable Mounting Bracket	
	Locking (2 keys	AC-M1-15-41-8	9 mm	R4-0-50253-1	
38mm	supplied)	AC-WII-13-41-6	12 mm	R4-0-50253-2	
(1.5)	New Leaking	AC M1 15 C1 0	9 mm	R4-0-50253-1	
	Non-Locking	AC-M1-15-61-8	12 mm	R4-0-50253-2	
	Locking (2 keys	AC-M1-42-8	9 mm	R4-0-50253-1	
	supplied)	AC-M1-43-8	12 mm	R4-0-50253-2	
50mm (2)	New Leaking	AC-M1-62-8	9 mm	R4-0-50253-1	
	Non-Locking	AC-M1-63-8	12 mm	R4-0-50253-2	
	Key-Locking	AC-M1-72-8	9 mm	R4-0-50253-1	
	keyed alike S008	AC-M1-73-8	12 mm	R4-0-50253-2	



- Single, round-hole installation
- Locking style restricts access
- Premium finish and corrosion resistance



Material and Finish

Latch: 316 grade stainless steel, bright polished Spacer: Nylon, black Contact Southco for other finishes

Performance Details

Max. static load: 545 N (122 lbf)

Accessories - 38mm (1.5")

Spacer: M1-510-96-1

Mounting screws: M1-510-96-4

One key supplied per latch for additional keys order

M7-88-9121324-S

Accessories - 50mm (2")

For lock style 4 Key (pair)

Part number: M1-546

For lock style 7 Overmolded key S008 (pair) Part number:

M1-525-39-S008





Cables

Constructed from marine grade stainless materials, the cable is suitable for multiple bends and can be further customized upon request.







64 Push-to-Close Actuator

Pull-to-open · Paddle handle actuator · Multi-point · Large

- Flush mounting installation
- Multiple mounting styles
- Locking and Non-Locking options

Material and Finish

Stainless steel, polished, steel, zinc plated or black powder coated

Accessories

Flat key, keyed alike CH751 (2 keys per ring) Part number: PK-10-01

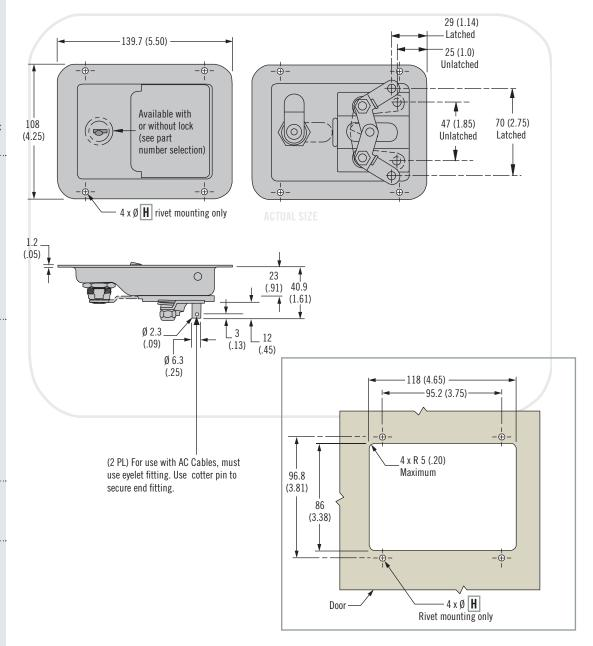


Overmolded key, keyed alike CH751 (2 keys per ring)
Part number: PK-10-01-05

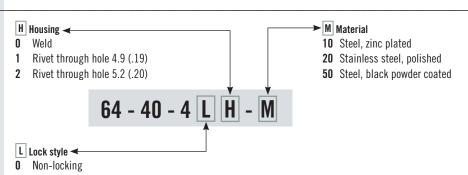


Notes

AC Cable end fitting must be eyelet for this actuator (Page 272)



Part Number Selection



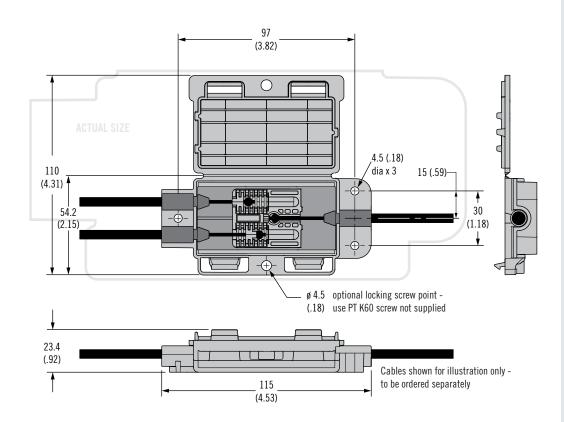
Other options available. For complete details on variety, part numbers, installation and specification, go to



1 Key-locking keyed alike CH751 (2 Flat keys supplied)

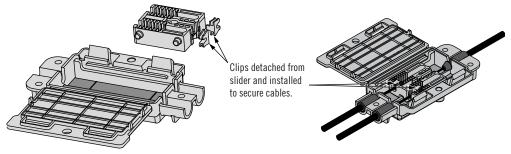


AC Cable Splitter



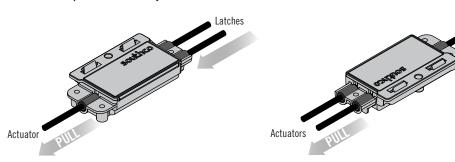
Packaged Delivery Condition

After customer assembly



One actuation point for two rotary latches

Two actuation points for one rotary latch



Part Number AC-05-301-11

Latch



Dimensions in millimeters (inch) unless otherwise stated

- Allows one actuation point for two rotary latches or two actuation points for one rotary latch
- Adjustable to fine tune timing of actuation points
- Cable splitter and cables sold separately

Material and Finish

Housing: Black Polypropylene Slider: Black Glass-filled nylon

See page 272 and 273 for cable end fitting and cable type



AC Cables Cable Accessories



• For use with Ø 4 (.157)

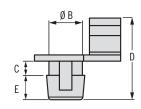
assembly

Clip: Acetal
Bracket: Steel
Part Number
See table

Material and Finish

rod or Southco cable

Retainer Clip

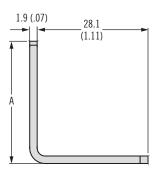




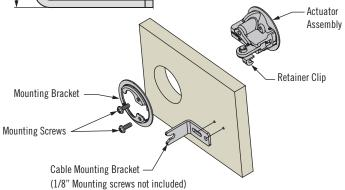
Latch Series	Trigger / Lever Type	Part Number	Color	В	C	D	E	Trigger / Lever Hole Diameter	Trigger / Lever Thickness	
R4-05	Bottom	R4-0-60784	Beige	5.9 (.23)	3.5 (.13)	16.4 (.65)	2.8 (.11)	6.4 (.25)	3 (.12)	
Perpendicular In-line Two Point	R4-0-43922	Black	5.9	2.5	14.4	4.3	6.3	2		
	R4-0-43922-3	Red	(.23)	(.10)	(.57)	(.17)	(.25)	(80.)		
R4-10	Bottom / Top	R4-0-43922-2	Black	5.9 (.23)	4.5 (.18)	16.4 (.65)	4.3 (.17)	6.3 (.25)	4 (.16)	
	14 10	R4-0-43922	Black	5.9	2.5	14.4	4.3	6.3	2	
Dual Trigger	R4-0-43922-3	Red	(.23)	(.10)	(.57)	(.17)	(.25)	(80.)		
	R4-0-43922-2	Black	5.9 (.23)	4.5 (.18)	16.4 (.65)	4.3 (.17)	6.3 (.25)	4 (.16)		
	Perpendicular	R4-0-43922	Black	5.9	2.5	14.4	4.3	6.3	2	
Two Point	R4-0-43922-3	Red	(.23)	(.10)	(.57)	(.17)	(.25)	(80.)		
114 00	Bottom	R4-0-43922-2	Black	5.9 (.23)	4.5 (.18)	16.4 (.65)	4.3 (.17)	6.3 (.25)	4 (.16)	
R4-20	Bottom	R4-0-43922-1	PA 0 43022 1	White	6.3	4.5	16.4	4.3	6.7	4
R4-50	Perpendicular		AAIIIIG	(.25)	(.18)	(.65)	(.17)	(.26)	(.16)	

Cable Mounting Bracket





Part Number	A
R4-0-50253-1	31 (1.22)
R4-0-50253-2	28 (1.10)
R4-0-50253-3	19 (.75)



southco®

