BEARINGS

SWIVELS

MULTI-PURPOSE

LIDS

WULTI-PURPOSE CAPS

GROMMETS

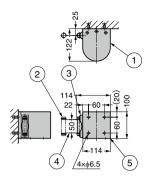
Finish / Only

WALL MOUNT BELT PARTITION AP-BR057









Right-handed type shown. Left-handed type is symmetrical.

Long type with belt length 7m.

Use hook catch (sold separately) to fix the pulled out belt.

[Remarks]

Belt part may collapse due to product characteristics.
 Hook catch is not supplied with the body.Please order separately.

Please install the body and hook catch as shown in the application example. If the belt is twisted with respect to the body and hook catch, the twisted part may rub and cause fraying or wearing out.

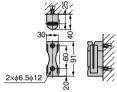
[Sold Separately]

Hook catch

٠.	•	"	u	•	, –	Ή	a	ıa	ıc	·y	J
_											

[Da	[Body]								NO.	Part Name	Materiai	Finish / Colour
[DC	[Body]									Body	Stainless Steel (SUS304)	Satin
RoHS	CAD	Item Code	Item Name	Туре	Belt Length		Box	Carton	2	Hook	Aluminium Alloy	_
110110	OAB		nom numo	1,000	m	(kg)	(pcs)	(pcs)	3	Belt Pull-out Opening	ABS	Black
_	-	290-885-004	AP-BR057R(SH)	Right-handed	7	1.46	1		4	Belt (7m)	Polyester	Red
-	- 1	290-885-005	AP-BR057L(SH)	Left-handed] '	1.46	1	-	(5)	Bracket	Stainless Steel (SUS304)	-
						•						

[Hook Catch] Sold Separately



[Application Example]



GASKET

PARTITION

CABLE GROMMETS

F	nook outerly cold departately											
RoH	S CAD	Item Code	Item Name	Material	Finish / Colour	Size	Weight (g)	Box (pcs)	Carton (pcs)			
	1 – 1	290-885-006	AP-BR050(AS)	Aluminium Allov	Anodised Silver	W30 x D40 x H91	223.5	50	_			

BELT PARTITION AP-BR06 Mortise Mount Type

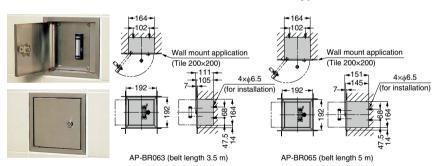


ed inside of the

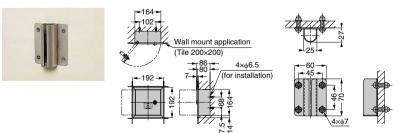
OTHERS

POINT

LED LIGHTS



[Bo	[Body]											
RoHS	CAD	Item Code	Item Name	Material	Finish	Belt Colour	Belt Length m	Weight (g)	Box (pcs)	Carton (pcs)		
Ξ	-	290-885-007	AP-BR063(SH)	Stainless Steel	Satin	Red	3.5	2510.0	1	_		
_	-	290-885-008	AP-BR065(SH)	(SUS304)	Sauri	neu	5	3595.0	1	_		



[Hook Catch] Sold Separately AP-BR060 (mortise mount type)

AP-BR061 (surface mount type)

RoHS	CAD	Item Code	Item Name	Туре	Material	Finish	Weight (g)	Box (pcs)	Carton (pcs)
_	-	290-885-009	AP-BR060(SH)	Mortise Mount	Stainless Steel	Catin	1460	1	-
G'	3D	290-885-010	AP-BR061(SH)	Surface Mount	(SUS304)	Satin	1680	1	_

- Can be recessed inside of the wall.
- Types with belt length 3.5m and 5m available.
- Door with lock to prevent mischief.Use hook catch (sold separately)
- to fix the pulled out belt.

 Surface mount type and mortise
- mount type available for optional hook catches. Like the partition, the mortise mount type has a lock on the door.
- Silk printing on belt available by made to order.

[Remarks]

- Belt part may collapse due to product characteristics.
- Silk printing on belt available at surcharge.
- Please install the body and hook catch as shown in the picture. If the belt is twisted with respect to the body and hook catch, the twisted part may rub and cause fraying or wearing out.

[Sold Separately]

Hook catch



