

PUSH KNOB LATCH

TEST
METHOD 11

PKL05



Latch Body and Counter Plate



Push Knob



GA



CR

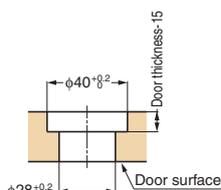
Features

- When the knob is pushed in, the product becomes flush with its surroundings for a safe and smart design.
- Pushing the knob in while the door is closed will lock it. Pushing the knob again will unlock it.
- Available in both right hanging and left hanging types.
- Available for both overlay and inset doors.

Parts Included

Round head wood screw 3.1×10, 3.1×28 (SUS)

Cut Out Dimensions



Push Knob (Necessary part)

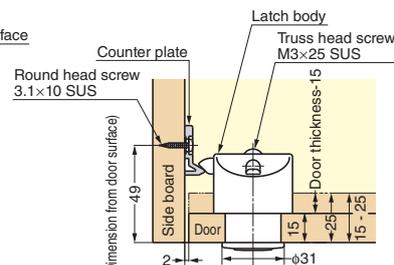
Item Code	Item Name	Type	Finish/Colour	Weight	Box	Carton
140-015-031	PKL05RGA	Right	Gold	68 g	20 pcs	200 pcs
140-015-030	PKL05RCR	Right	Chrome	68 g	20 pcs	200 pcs
140-015-028	PKL05LGA	Left	Gold	68 g	20 pcs	200 pcs
140-015-027	PKL05LCR	Left	Chrome	68 g	20 pcs	200 pcs

Latch Body-Counter Plate (Necessary part)

Item Code	Item Name	Colour	Retaining Force N	Retaining Force kgf	Weight	Box	Carton
140-012-822	PKLW	White	98 N	10 kgf	30 g	20 pcs	200 pcs

Spacer (Optional part for door thickness of 15 mm and under)

Item Code	Item Name	Colour	Weight	Box	Carton
140-019-255	PKL-Spacer/WHT	White	2 g	1,000 pcs	5,000 pcs
140-019-256	PKL-Spacer/BLK	Black	2 g	1,000 pcs	5,000 pcs



*Right-handed shown.

Part Name	Material
Push Knob	ABS
Latch Body	ABS/Polyacetal (POM)
Counter Plate	ABS


PUSH KNOB LATCH

TEST
METHOD 11

L=R



PKL07



Push Knob



Latch Body and Counter Plate



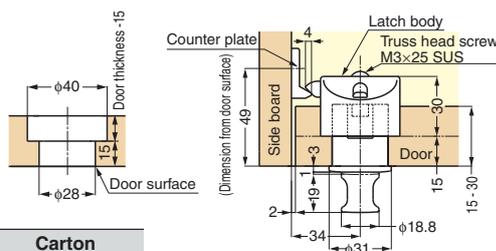
Features

- When the knob is pushed in, the product becomes flush with its surroundings for a safe and smart design.
- Pushing the knob in while the door is closed will lock it. Pushing the knob again will unlock it.
- Available for both overlay and inset doors.

Parts Included

Round head wood screw 3.1×10, 3.1×28 (SUS)

Cut Out Dimensions



Push Knob

Item Code	Item Name	Colour	Weight	Box	Carton
140-012-819	PKL-07SW	White	33 g	20 pcs	200 pcs

Latch Body-Counter Plate

Item Code	Item Name	Colour	Retaining Force N	Retaining Force kgf	Weight	Box	Carton
140-012-820	PKLSW	White	98 N	10 kgf	29 g	20 pcs	200 pcs

Part Name	Material
Push Knob	ABS
Latch Body	ABS/Polyacetal (POM)
Counter Plate	ABS