

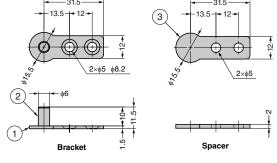
## SURFACE MOUNTING BRACKET GS-GH5-MU-BL









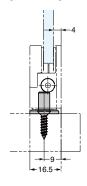


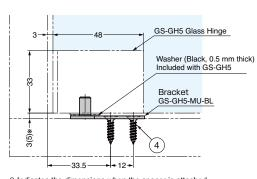
- Specially designed for use with GS-GH5 glass hinge 1.
- Can be simply installed with screws without need for recessing and insert nuts.
- Comes with a spacer which can increase gap below doors from 3 to 5 mm.

### [Parts Included]

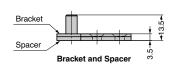
- Spacer
- ■Cross-recessed head tapping screw 3.5 × 15

#### [Installation]





() Indicates the dimensions when the spacer is attached



Sold in set: two brackets and one spacer

No	. Part Name	Material	Finish/Colour	
(1	Strike Plate	Stainless Steel (SUS430)	Enamel Black	
(5	Shaft	Stainless Steel (SUS303)	Plain	
(3	Spacer	POM	Black	
4	Included Screw	Stainless Steel	Enamel Black	

#### Refer to 1 : No.240A P.367-3

170-045-786

RoHS CAD

# SURFACE MOUNTING BRACKET GS-GH20-MU

Item Name

GS-GH5-MU-BL







40





Allows for easier installation with only screws. There is no need for recessing or insert nuts.

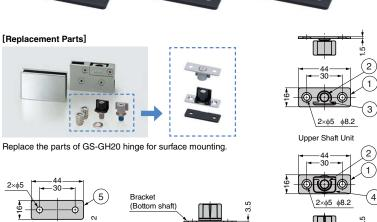
Comes with a spacer which can increase gap below doors from 3 to 5 mm.

## [Parts Included]

Spacer

360

■Cross-recessed countersunk head tapping screw 3.5 × 15



44 (2)	
2×φ5 φ8.2	
. <del>↑</del> <del>↑</del> <del>↑</del>	
<del>                                      </del>	
ttom Shaft Unit	
om shaft unit, and spacer.	

Sold in sets of an upper shaft unit, botto

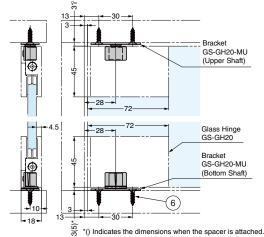
Во

RoHS	CAD	Item Code	Item Name	Finish	Box (sets)	Carton (sets)
•	•	170-045-787	GS-GH20-MU-SM	Plain	30	270
•	•	170-045-788	GS-GH20-MU-GA	Gold Substitute Plating	30	270
•	•	170-045-789	GS-GH20-MU-BL	Enamel Black	30	270

Bracket and Spacer

Refer to 1 : No.240A P.367-4

Spacer



No.	Part Name	Material	Finish/Colour	
1	Bracket Plate	Stainless Steel (SUS430)	SM : Plain GA : Gold Substitute Plating BL : Enamel Black	
2	Shaft	Stainless Steel (SUS340)	Plain	
3	Upper Plastic Bush		Piairi	
4	Bottom Plastic Bush	РОМ	Black	
(5)	Spacer			
6	Included Screw	Stainless Steel	SM : Plain GA : Gold Substitute Plating BL : Enamel Black	

