# LAMP. GH-G02 STAINLESS STEEL GRAVITY HINGE FOR **GLASS DOOR INSTALLATION MANUAL**

Thank you for selecting our product. Before starting installation, please read this manual thoroughly to ensure correct installation. Please keep this manual at hand for future reference.

#### ABOUT THE PRODUCT

- Usable in wet conditions such as shower rooms.
- Within 70 degrees from the closed position the door will automatically close.
- From 70 degrees to 160 degrees from the closed position the door will automatically open.

## SPECIFICATIONS

	Per 2 hinges	Per 3 hinges
Max. Door height	2100 mm	2400 mm
Max. Door width	800 mm	850 mm
Glass thickness	8—12 mm	
Max. Door weight	45 kg	50 kg

## FOR YOUR SAFE WORK AND CORRECT INSTALLATION

#### Meaning of symbols

Warning Caution OProhibited	Required
-----------------------------	----------

#### Caution: If not followed, injury or damage may result.

- It is necessary to manufacture the frame with sufficient strength so that it endures the weight of the door and any impact upon opening/closing the door. Only use designated screws and ensure that they are fastened firmly. A frame with poor strength or loose screws might result in the door falling and causing injury.
- O Do not try to use this product for anything other than its original purpose. Do not use any part for applications outside of its specification.
- Make sure to follow the designated dimensions, specifications, and horizontal/vertical angles. Make sure that the cabinet is not warped, since it may affect the movement of the door.
- This product is a part for architectural fittings. After installation, make sure to test the finished product thoroughly to ensure that it is well-functioning and safe. Please inform the end user about general precautions and safety to prevent improper use.
- Use a tempered glass. Using shatter-proof film is recomended. For areas where the glass brackets grip, make sure to remove the shatter-proof film before installing.
- A Make sure to check the screws for slack at regular intervals (one month from first usage, half a year, and then one time every year is recommended).

**TOOL REQUIRED** 

SCREWS

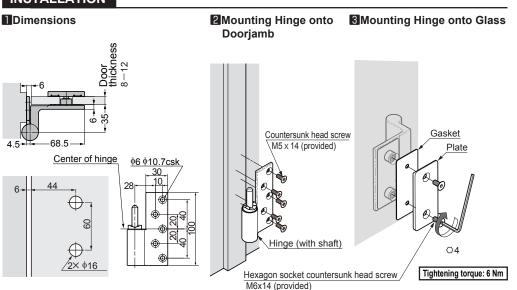
Philips screwdriver #2

Allen key 4 mm



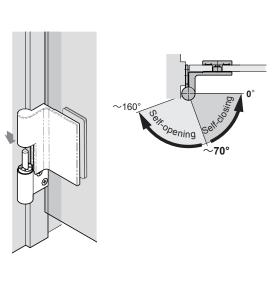
Countersunk head tapping screw 5x50 (Stainless steel, polished)

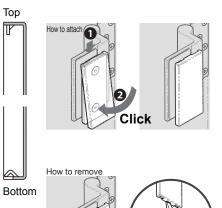




4 Hanging Door **5**Operation Check

6 Attaching/removing Cover





lood blo

### SUGATSUNE KOGYO CO.,LTD Tokyo, JAPAN Phone: +81 (0)3 3866 2260 E-mail:export@sugatsune.co.jp SUGATSUNE KOGYO (UK) LTD

SUGATSUNE EUROPE GmbH

SUGATSUNE SHANGHAI Co., LTD Shanghai, CHINA Phone: +86 21 3632 1858 E-mail:lamp@suga

E-mail:lamp@sugatsune.com.cn Guangzhou, CHINA Reading, UK Phone: +44 118 9272 955 E-mail:sales@sugatsune.co.uk Phone: +86 20 6639 3552

SUGATSUNE AMERICA, INC California, USA Phone: +1 310 329 6373 E-mail:sales@sugatsune.com E-mail:lamp@sugatsune.com.cn

Chicago, USA Phone: +1 312 461 1081 E-mail:chicagoshowroom@sugatsune.com.

SUGATSUNE KOGYO INDIA PRIVATE LIMITED SUGATSUNE CANADA, INC. Phone: +1 514 312 5267 E-mail:support@sugatsune.ca

Düsseldorf, GERMANY Phone: +49 211 53812900 E-mail:sales@sugatsune.eu Mumbai, INDIA Phone: +91 22 28314490/91 E-mail:sales@sugatsune.in ISO9001(Japan Offices and Sugatsune America) and ISO14001(Chiba Production division and Logistics center), certified. **Bottom part**