
[How to Select Products]



Optional Parts



Safety cover
J95SC-0GR 4

Cover for 5 mounting plate

TORQUE HINGES

DAMPER HINGES

LIFT ASSIST HINGES

DETENT HINGES

IIIVGES

CONCEALED HINGES

BUTT HINGES

PIANO HINGES

STEP HINGES

LIFT-OFF HINGES

PIVOT HINGES

SPRING HINGES

CLEAN ROOM HINGES

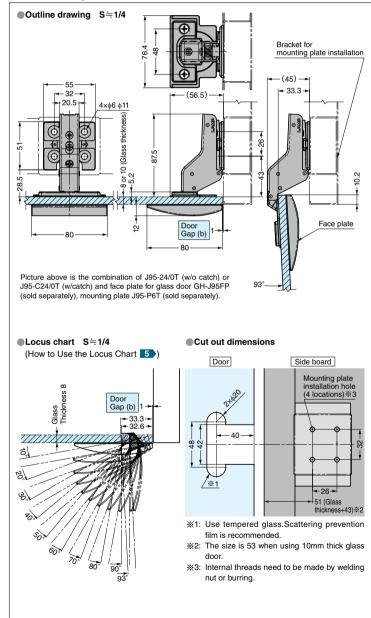
HINGES FOR ALUMINIUM FRAME

DROP HINGES

GLASS DOOR HINGES

SPECIAL HINGES

■In case of glass door




Refer to 1 7 : P.106, 2 5 : P.108, 3 : P.110, 4 : P.109, 6 : P.111, 8 : P.100

[Opening Clearance (O.C.)]

When using a concealed hinge, although door edge O.C.(A) and hinge side O.C.(B) are required, but for glass door, hinge side O.C.(B) is 0 (zero) because the door thickness (glass thickness) is much thinner than that of the wooden door.Besides, O.C.(A) is identical to Table-3

[Door Dimensions and Number of Hinges] 8

MOUNTING PLATE J95-P6T For Heavy Duty Concealed Hinge J95



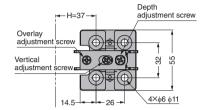
- ■Depth adjustment: +1.5, -2.5mm
- Vertical adjustment: ±3mm
- Overlay (horizontal) adjustment: +0, -4mm
- ■Value of H: Door thickness +42mm in use of INSET type.

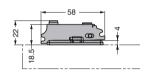
[Sold Separately]

- Cover for mounting plate J95ZC-GR
- ■Raised countersunk head tapping screw 5×18

[Recommended Screws]

Size 5 countersunk head, or raised countersunk head tapping screw or wood screw.





TORQUE HINGES

DAMPER HINGES

LIFT ASSIST HINGES

DETENT HINGES

CONCEALED HINGES

BUTT HINGES

PIANO HINGES

STEP HINGES

LIFT-OFF HINGES

PIVOT HINGES

SPRING HINGES

CLEAN ROOM HINGES

HINGES FOR ALUMINIUM FRAME

DROP HINGES

GLASS DOOR HINGES

SPECIAL HINGES

[Screw] Sold Separately

[Mounting Plate]


RoHS	CAD	Item Code	Item Name	Material	Finish	Weight (g)	Box (pcs)	
G′	3D	160-026-732	J95-P6T	041/7: 411 (700)	Nickel	94	100	
G	ЗD	160-034-927	J95-P6T BN	Steel/Zinc Alloy (ZDC)	Black Nickel	94	100	

[Screw] Sold Separately

RoHS	CAD	Item Code	Item Name	Material	Finish	Weight (g)	Box (pcs)
G'	-	160-032-356	TAP518NI	0	Nickel	_	600
G	I – I	160-043-496	TAP518BN	Steel	Black Nickel	-	600

Refer to 1 : P.108

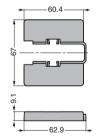
COVER FOR MOUNTING PLATE J95ZC For Heavy Duty Concealed Hinge J95 Series



- For hiding screw holes of mounting plate 1.
- Mounting plate adjustable horizontally, vertically and in depth even after installation.

[Remarks]

Do not bend by force. Otherwise, it may be damaged.



[With Safety Cover and Mounting Plate Cover]





Picture above is for 25mm overlay.

RoHS	CAD	Item Code	Item Name	Material	Finish	Weight (g)	Box (pcs)
G	ЗD	160-032-766	J95ZC-GR		Grey	9	500
G	-	160-034-743	J95ZC-NI	ABS	Nickel	9	500
G'	ЗD	160-044-252	J95ZC-BC		Black Chrome	9	500

Refer to 1 : P.108

