

# Series CGCN self-centering three-jaw grippers with T-guide



Double acting, magnetic Sizes: 50, 64, 80, 100, 125 mm

- » Compact design
- » 3 self-centering jaws
- » IP40
- » Supply on the side
- » Long stroke
- » In compliance with ROHS directive
- » Free from Copper, PTFE and Silicone











Thanks to the permanent magnet integrated into the gripper piston, the Series CSD magnetic proximity switches can be inserted in the grooves on the body.

The new Series CGCN pneumatic grippers are available in 5 different sizes (50, 64, 80, 100, 125).

Their compact design allows high clamping force and long strokes in reduced dimensions.

## GENERAL DATA

**Type of construction** three-jaw self-centering gripper with T-guide

**Operation** double acting

zes 50, 64, 80, 100, 125 mm

Force transmission leve

Air connections M5 (50, 64, 80) G1/8 (100, 125)

Working pressure  $2 \div 8 \text{ bar}$  Working temperature  $5^{\circ}\text{C} \div 60^{\circ}\text{C}$  Store temperature  $-10^{\circ}\text{C} \div 80^{\circ}\text{C}$ 

**Maximum use frequency** 5 Hz (50, 64); 3 Hz (80); 2 Hz (100, 125)

Repeatability ≤ 0.05 mm
Interchangeability 0.1 mm

Medium air in class 7.4.4 according to ISO 8573-1. In case lubricated air is used, we recommend ISOVG32 oil and to

never interrupt lubrication.

**Lubrication** After 10 million cycles, grease the sliding zones using Molykote DX grease.

Protection class IP40

Compatibility ROHS Directive

Certifications

ATEX (II2G Ex h IIC T4 Gb II2D Ex h IIIC T120° Db -20°C≤Ta≤70°C).

To order the ATEX version add EX at the end of the commercial code.

Materials free from Copper, PTFE and Silicone

Sensores magnéticos de proximidad compatibles Series CSD

NOTE: Pressurize the pneumatic system gradually in order to avoid uncontrolled movements.



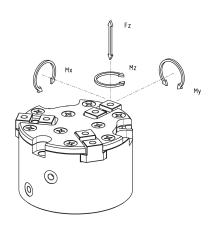
### **CODING EXAMPLE**

CGCN -	050	-	EX

CGCN	SERIES	
050		NEUMATIC SYMBOLS NZ1
EX	VERSIONS: = standard EX = ATEX certified	

# Maximum admissible loads and torques

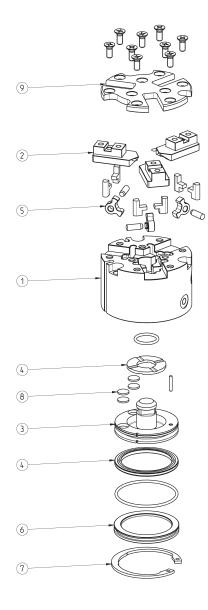
Fz s, Mx s, My s, Mz s = maximum admissible loads and torques in static conditions



Mod.	Fzs(N)	Mx s (Nm)	My s (Nm)	Mz s (Nm)
CGCN-050	360	6.3	6.93	6.57
CGCN-064	540	11.7	12.6	12.6
CGCN-080	900	23.4	24.3	21.6
CGCN-100	1350	52.2	58.5	58.5
CGCN-125	2250	90	108	108

# CAMOZZI Automation

# Series CGCN gripper construction



LIST OF COMPONENTS		
PARTS	MATERIALS	
1 - Body	Aluminium	
2 - Jaw	Stainless steel	
3 - Piston	Stainless steel	
4 - Seals	HNBR / NBR	
5 - Levers	Steel	
6 - End cover	Aluminium	
7 - Seeger	Steel	
8 - Magnet	Neodymium	
9 - Cover	Aluminium	

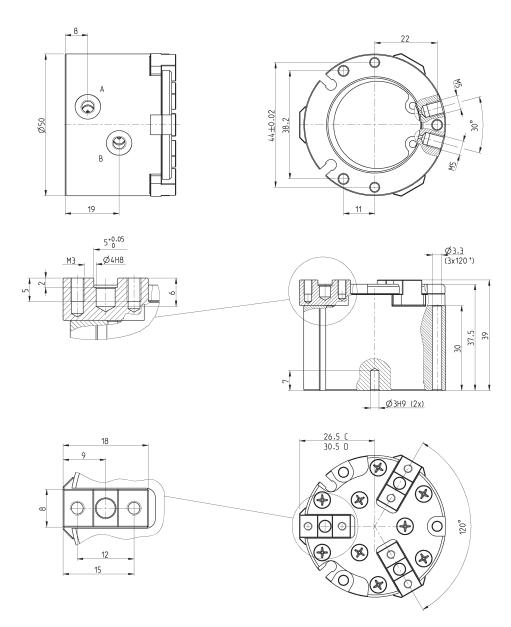


# Serie CGCN grippers, size 50mm





- DRAWING LEGEND:
  A = Opening of air connection
  B = Closing of air connection
  C = Closed gripper
  D = Open gripper



Mod.	Closing gripping force 1	Total closing gripping	Opening gripping force	Total opening gripping	Stroke per	Working	Working	Repeatability	Opening	Closing	Weight
	each jaw at 6 bar (N)	force at 6 bar (N)	each jaw at 6 bar (N)	force at 6 bar (N)	jaw (mm)	pressure (bar)	temperature (°C)	(mm)	T (ms)	T (ms)	(Kg)
CGCN-050	84	253	95	286	4	2 ÷ 8	5 ÷ 60	≤ 0.05	60	64	0.21

# **C**₹ CAMOZZI

# Serie CGCN grippers, size 64mm





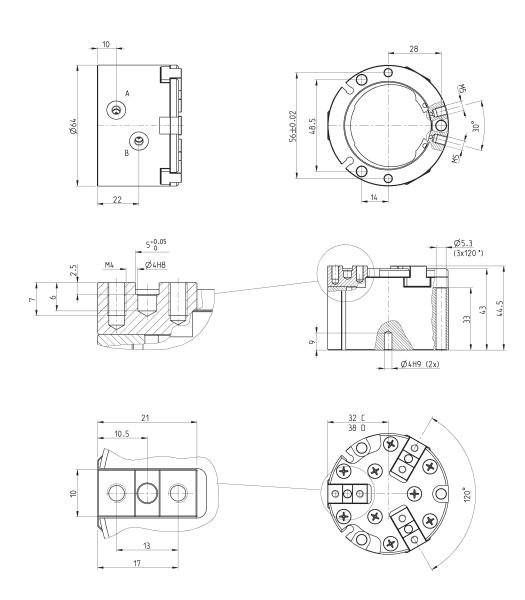
- DRAWING LEGEND:

  A = Opening of air connection

  B = Closing of air connection

  C = Closed gripper

  D = Open gripper



Mod.	Closing gripping force 1	Total closing gripping	Opening gripping force	Total opening gripping	Stroke per	Working	Working	Repeatability	Opening	Closing	Weight
	each jaw at 6 bar (N)	force at 6 bar (N)	each jaw at 6 bar (N)	force at 6 bar (N)	jaw (mm)	pressure (bar)	temperature (°C)	(mm)	T (ms)	T (ms)	(Kg)
CGCN-064	230	690	255	764	6	2 ÷ 8	5 ÷ 60	≤ 0.05	79	78	0.4



# Serie CGCN grippers, size 80mm





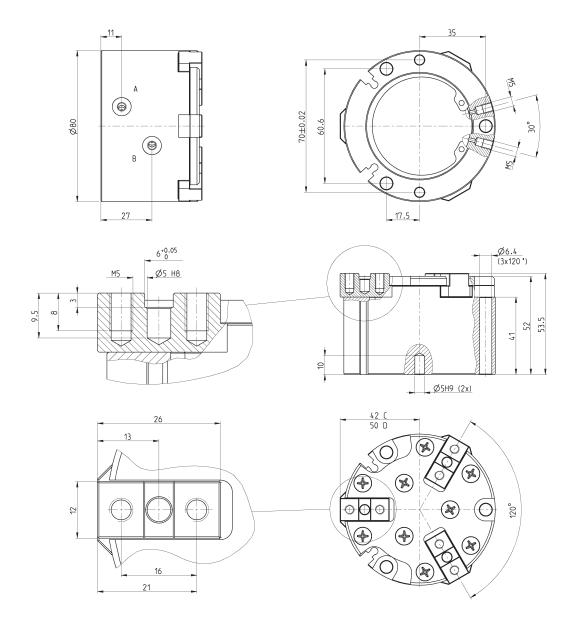
- DRAWING LEGEND:

  A = Opening of air connection

  B = Closing of air connection

  C = Closed gripper

  D = Open gripper



Mod.	Closing gripping force 1	Total closing gripping	Opening gripping force	Total opening gripping	Stroke per	Working	Working	Repeatability	Opening	Closing	Weight
	each jaw at 6 bar (N)	force at 6 bar (N)	each jaw at 6 bar (N)	force at 6 bar (N)	jaw (mm)	pressure (bar)	temperature (°C)	(mm)	T (ms)	T (ms)	(Kg)
CGCN-080	320	960	365	1095	8	2 ÷ 8	5 ÷ 60	≤ 0.05	87	99	0.76

# **C**₹ CAMOZZI

## Serie CGCN grippers, size 100mm





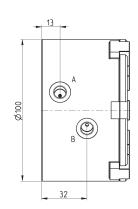
- DRAWING LEGEND:

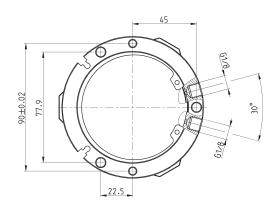
  A = Opening of air connection

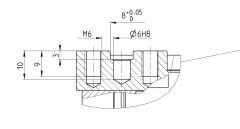
  B = Closing of air connection

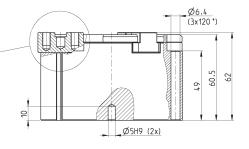
  C = Closed gripper

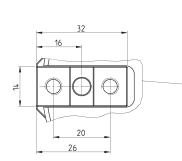
  D = Open gripper

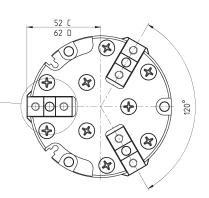












Mod.	Closing gripping force	Total closing gripping	Opening gripping force	Total opening gripping	Stroke per	Working	Working	Repeatabilit	y Opening	Closing	Weight
	each jaw at 6 bar (N)	force at 6 bar (N)	each jaw at 6 bar (N)	force at 6 bar (N)	jaw (mm)	pressure (bar)	temperature (°C)	(mm)	T (ms)	T (ms)	(Kg)
CGCN-100	677	2030	751	2254	10	2 ÷ 8	5 ÷ 60	≤ 0.05	110	125	1.36



# Serie CGCN grippers, size 125mm





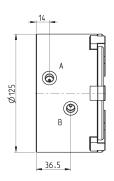
- DRAWING LEGEND:

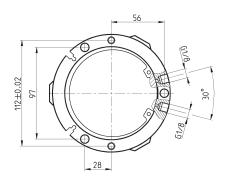
  A = Opening of air connection

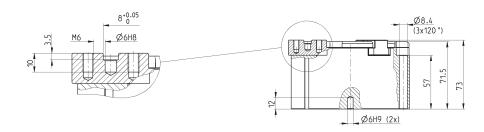
  B = Closing of air connection

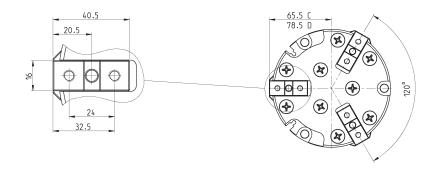
  C = Closed gripper

  D = Open gripper





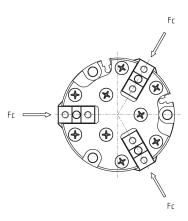


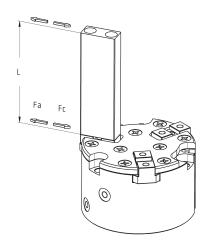


Mod.	Closing gripping force 1	Total closing gripping	Opening gripping force T	otal opening gripping	Stroke per	Working	Working	Repeatability	Opening	Closing	Weight
	each jaw at 6 bar (N)	force at 6 bar (N)	each jaw at 6 bar (N)	force at 6 bar (N)	jaw (mm)	pressure (bar)	temperature (°C)	(mm)	T (ms)	T (ms)	(Kg)
CGCN-125	1093	3280	1195	3584	13	2 ÷ 8	5 ÷ 60	≤ 0.05	141	161	2.44

**€** CAMOZZI

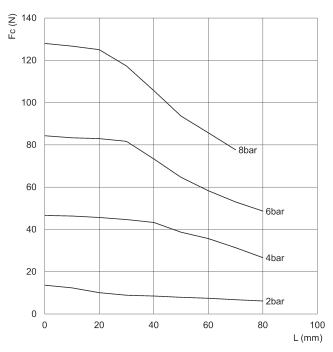
### **GRIPPING FORCE PER SINGLE JAW**

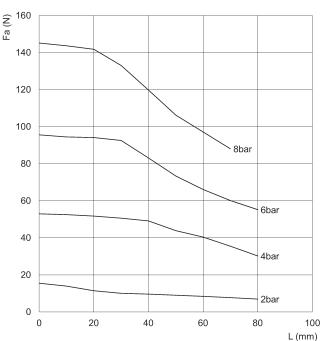




The total gripping force has to be calculated as follows: Total Fc =  $Fc \times 3$  Total Fa =  $Fa \times 3$ 

Fc = closing gripping force Fa = opening gripping force L = gripping point length





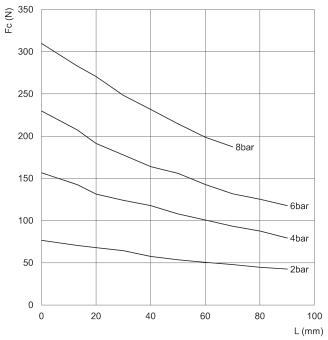
CGCN-050

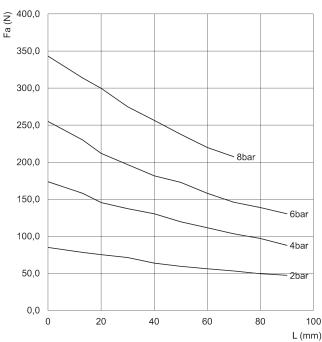
Fc = closing gripping force L = gripping point length Fa = opening gripping force L = gripping point length

CGCN-050



#### **GRIPPING FORCE PER SINGLE JAW**

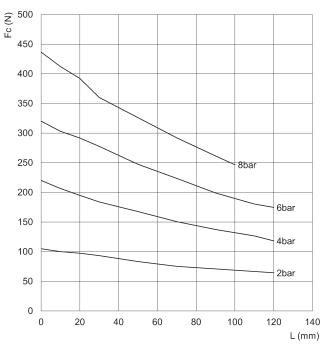


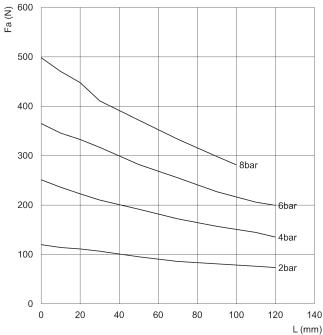


CGCN-064

Fc = closing gripping force L = gripping point length Fa = opening gripping force L = gripping point length

CGCN-064





CGCN-080

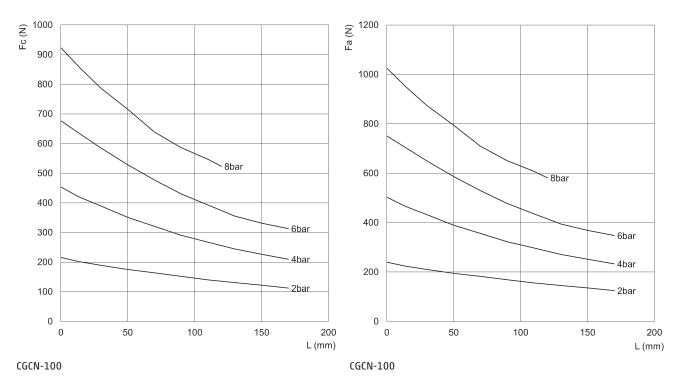
Fc = closing gripping force L = gripping point length Fa = opening gripping force

L = gripping point length

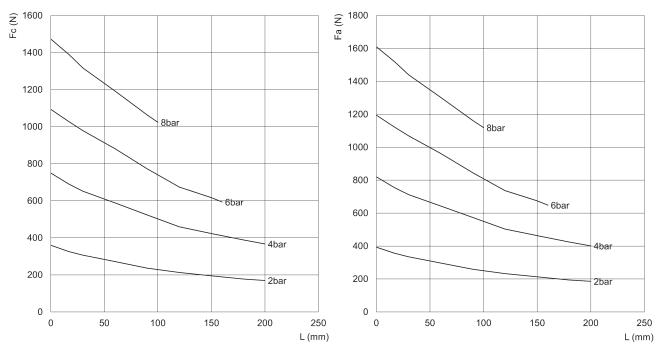
CGCN-080

# CAMOZZI Automation

#### **GRIPPING FORCE PER SINGLE JAW**



Fc = closing gripping force L = gripping point length Fa = opening gripping force L = gripping point length



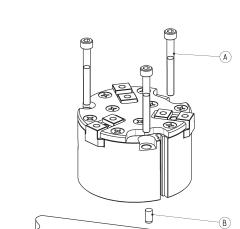
CGCN-125 CGCN-125

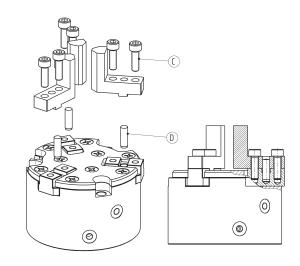
Fc = closing gripping force L = gripping point length Fa = opening gripping force L = gripping point length

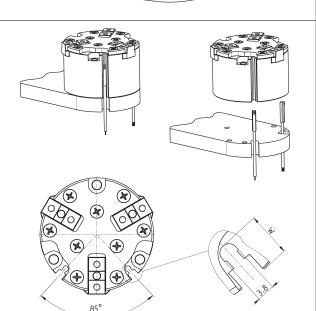


# Examples of mounting









Mod.	Α	В	C	D	W
CGCN-050	M3	Ø3	M3	Ø4	6
CGCN-064	M5	Ø4	M4	Ø4	6.4
CGCN-080	M6	Ø5	M5	Ø5	9.5
CGCN-100	M6	Ø5	M6	Ø6	8.6
CGCN-125	M8	Ø6	M6	Ø6	11