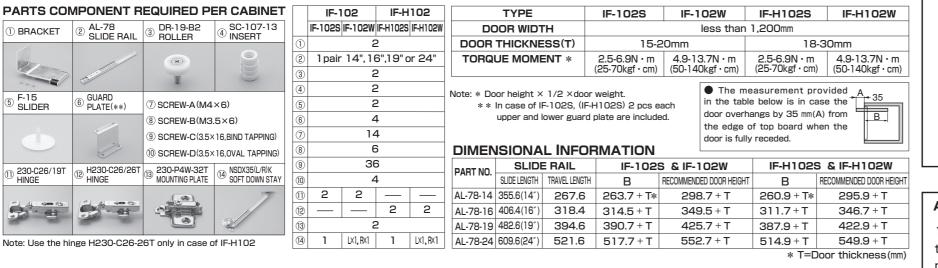


SOFT CLOSING MECHANISM FOR INSET RECEDING DOOR: **INSTALLATION INSTRUCTION**

Read this manual carefully for proper installation and operation.

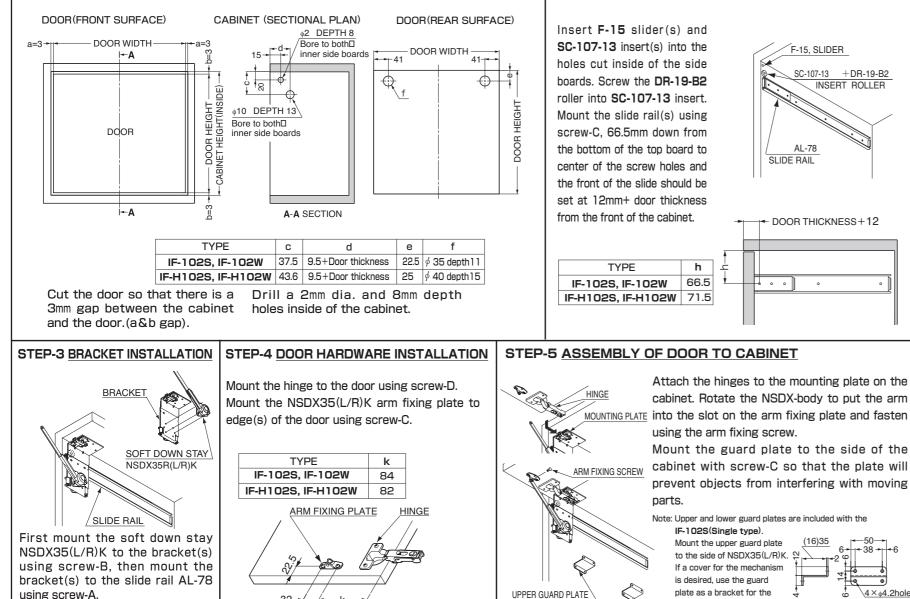
Incorrect installation and improper use of the product may cause damage to the unit and also cause injury.

This manual should be kept by the user after installation.



Lascon

STEP-1 CABINET AND DOOR FABRICATION



IF-102S(SINGLE-TYPE) IF-102W(DOUBLE-TYPE) IF-H102S(SINGLE-TYPE) IF-H102W(DOUBLE-TYPE)

F-15, SLIDER

AL-78

DOOR THICKNESS+12

(16)35

cover board

6→ 38→ 6

\<u>4×∳4.2hol</u>e

SLIDE BAIL

SC-107-13 +DR-19-B2

INSERT BOLLER

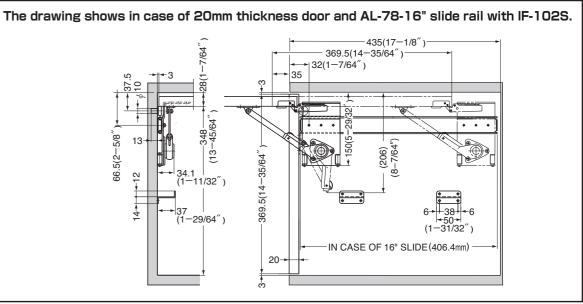
Lapcon is an innovative technology developed and designed for

ultimate shock absorption and the smoothest opening and closing

Lancon mount-on series

STEP-2 CABINET HARDWARE INSTALLATION

movement imaginable



ADJUSTMENT

1. After installing the door to the cabinet, adjust the door position by turning the height adjustment screw-E and the side adjustment screw-F.

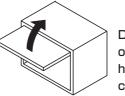
Note: Do not try to turn the speed adjustment screws exceeding

M WARNINGS

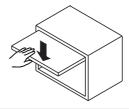
their limitation

unintended application, etc.

 This product is designed to operate at room temperatures between 0°C ~ 40°C (32° F-104° F). Changes in dimensions, finish and specification etc. may be done with or without notice. • Please handle flipper door properly paying careful attention to the below listed matters and put the enclosed warning label on a highly visible area of the door.



Do not force the door open beyond the horizontal position. It could damage the unit.



to close faster when it is in closing motion. It could cause damage.

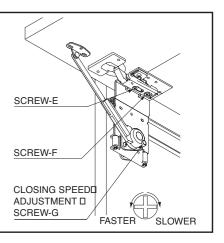
SUGATSUNE KOGYO CO.,LTD. Phone: +81.3 3866 2260 Fax: +81 3 3866 4447 E-mail: export@sugatsune.co.jp Website: www.sugatsune-intl.com

SUGATSUNE KOGYO (UK) LTD. Phone: +44 118 9272 955 Fax: +44 118 9272 871 E-mail: sales@sugatsune.co.uk Website: www.sugatsune.co.uk

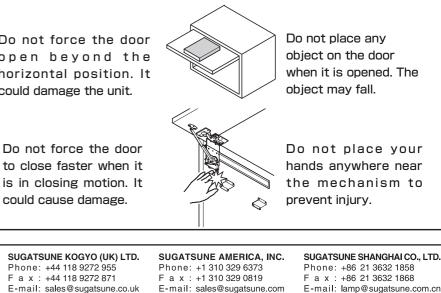
ISO9001(Japan Offices and Sugatsune America) and ISO14001(Chiba Production division and Logistics center), certified

Website: www.sugatsune.com

2. To adjust the closing speed of the door, turn the closing speed adjustment screw-G on the NSDX unit clockwise to decrease the speed and counterclockwise to increase the speed. In case of IF-102W(IF-H102W), make sure the adjustment screws are turned evenly.



 This product is designed as a soft-closing stay and slide mechanism for a inset opening flipper door. We shall not be liable for any injuries or damage to the product due to incorrect installation and



Website: www.sugatsune.com.cn