NON-MAGNETIC TOUCH LATCH

NON-MAGNETIC TOUCH LATCH

2×¢4.2

đ

77.5 3 (98)

20

2×4.2×11.2

(2)

MLC-100BL

Features

· Push latch with long stroke

- · One push open/close operation removes the need for handles and pulls.
- Non-magnetic type
- Floating strike can automatically adjust position ±2mm vertically and ±3.5mm horizontally to fit into counter plate.

Y

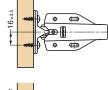
- Using the distance plate (sold separately), the installation position of the body can be adjusted
- Also available is the heat resistant type MLC-HT130BL with a 40mm stroke

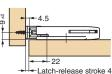
Parts Included

5

Truss head tapping screw 4×16 (SUS)

Recommended Screw M4 pan or truss head screw





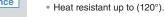
Part Name	Material	Finish/Colour		
Body1	Polyamide(PA)	White,Black		
Body2	PBT	White,Black		
Spring	Steel	Yellow Zinc Chromate		
Counter Plate	Polyacetal (POM)	White,Black		
Counter Plate	PBT	White,Black		
	Body1 Body2 Spring Counter Plate	Body1 Polyamide(PA) Body2 PBT Spring Steel Counter Plate Polyacetal (POM)		

Item Code	Item Name	Retaining Force N	Retaining Force kgf	Push Force N	Push Force kgf	Weight	Box	Carton
140-028-540	MLC-100WT	90 N	9.2 kgf	14 N	1.4 kgf	32 g	20 pcs	240 pcs
140-033-090	MLC-100BL	90 N	9.2 kgf	14 N	1.4 kgf	32 g	20 pcs	240 pcs

NON-MAGNETIC TOUCH LATCH



2×04.2



- · Push latch with long stroke
- One push open/close operation removes the need for handles and pulls.
- Non-magnetic type

Features

• Push in with fingers to shut flap firmly. To open, push on closed flap.


STAINLESS

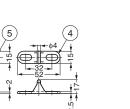
- Floating strike can automatically adjust position ±2mm vertically and ±3.5mm horizontally to fit into counter plate.
- Also available is the non-heat resistant type MLC-100.

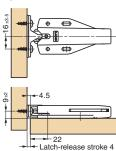
Parts Included

Truss head tapping screw 4×16 (SUS)

Recommended Screw



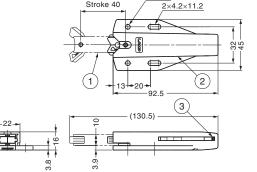




No.	Part Name	Material	Finish/Colour	
1	Body1	Polyamide (PA)	Black	
2	Body2	PBT	Black	
3	Spring	Stainless Steel (SUS304)	Plain	
4	Counter Plate	Polyamide (PA)	Black	
(5)	Counter Plate	PBT	Black	

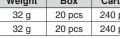
Item Code	Item Name	Retaining Force N	Retaining Force kgf	Push Force N	Push Force kgf	Weight	Box	Carton
140-028-539	MLC-HT130BL	*117.6 N	*12 kgf	16.7 N	1.7 kgf	40 g	20 pcs	240 pcs
*Retaining force reduces with temperature and reaches 3 kgf (29.4 N) at 120°C.								

SUGATSUNE









MLC-HT130BL



Stroke 40

MLC-100WT

Stroke 23

Ó

9

б. С