NON-MAGNETIC TOUCH LATCH MC-28



atch-release stroke (1.5)

-(2.9)

(12.5)

MAGNETIC CATCHES

KNUCKLE CATCHES & TENSION CATCHES TOUCH LATCHES

LEVER LATCHES [Application Example]

Fixed side

SLIDE / BARREL BOLTS

DRAW LATCHES

PUSH LOCK FASTENERS & KNOB FASTENERS

ALUMINIUM FRAME CORNER CONNECTORS

DOOR DAMPERS No handle needed, just push to open/close.

Lightly push to open the door. When closing, arm will catch the counter plate and hold the door by lightly pushing, too.

[Specifications]

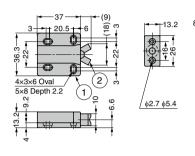
Passed 30,000 open/close private cycle test

[Remarks]

For overlay door, make a 3mm gap between door and cabinet frame.

[Parts Included]

- ■Pan head wood screw 2.7 x 13
- Countersunk head wood screw 2.4 x 10

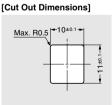


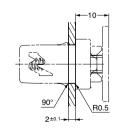
No.	Part Name	Material	Colour
1	Body	ABS	
2	Arm	POM	Black
3	Counter Plate	PA	

RoHS	CAD	Item Code	Item Name	Retaining Force N	Retaining Force kgf	Weight (g)	Box (pcs)	Carton (pcs)
G	3D	140-059-203	MC-28	29	3	15	50	500

NON-MAGNETIC TOUCH LATCH ESN-195/BLK Snap-in Installation







- Compact design with strong retaining force.
- Snap-in type body.
- No handle needed, just push to open/close.
- Lightly push to open the door. When closing, arm will catch the counter plate (sold separately) and hold the door by lightly pushing, too.

[Sold Separately]

Counter plate ESN-195-ST [Recommended Screws]

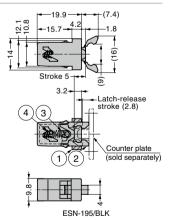
For counter plate

(sold separately)

- Countersunk head screw
- M2.5
 - Countersunk head wood screw nominal 2.4



ESN-195-ST (sold separately)



SR4.8~5.4

[Body]

r	[/]							
RoHS	CAD	Item Code	Item Name	Retaining Force	Retaining Force	Weight	Вох	Carton
				N	kgf	(g)	(pcs)	(pcs)
G'	3D	140-059-195	ESN-195/BLK	34	3.5	2.3	1000	5000

[Counter Plate] Sold Seperately

<u> </u>								
RoHS	CAD	Item Code	Item Name	Material	Colour	Weight (g)	Box (pcs)	Carton (pcs)
G'	30	140-014-075	ESN-195-ST	POM	Black	1	1000	4000

	No.	Part Name	Material	Colour	
	① Body ② Catch ③ Arm ④ Spring		PBT		
			PA	Black	
			LCP		
			Steel (SUP)	_	

