**CATCHES & LATCHES** 



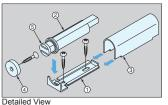
#### SLIDE MAGNETIC LATCH









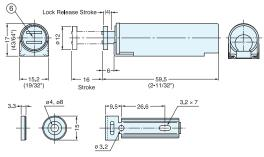


No.	Part Name	Material	Finish
1	Mounting Plate	Steel	Nickel
2	Body	Polyacetal/ABS	Brown
3	Body Cover	Stainless Steel	-
4	Counterplate	Steel	Nickel
(5)	Yoke	Sieel	INICKEI
6	Magnet	Ferrite	-

Item No.	Magnetic Force(kg)	Weight (g)	Box (pcs)	Carton (pcs)
MC-S60	1.2 (2.6 lbs)	28.5	30	600

### Push to open/close.

 Note: For overlay door, give 4 mm (5/32") gap between door and cabinet frame for pushing space.



### **SLIDE MAGNETIC LATCH**

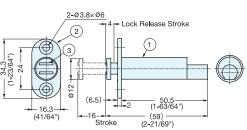


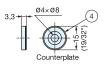
MC-U60



No.	Part Name	Material	Finish/Color	
1	Body	Polyaceta/ABS	Brown	
2	Mounting Plate	Stainless Steel	-	
3	Yoke	Steel	Nickel	
4	Counterplate	Steel	INICKEI	

İ	Item No.	Magnetic Force(kg)	Weight (g)	Box (pcs)	Carton (pcs)
	MC-U60	1.2 (2.6 lbs)	19	30	600





## **MAGNETIC TOUCH LATCH**



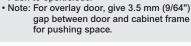


· Push to open/close.

# PM-4N HB



Item No.	Magnetic Force (kg)	Weight (g)	Box (pcs)	Carton (pcs)
PM-4N HB	1.3 (2.9 lbs)	9	350	2800





Installation

	No.	Part Name	Material	Finish/Color
	1	Body	ABS	Black
	2	Yoke	Steel	Black Nickel
	3	Magnet	Ferrite	-
	4	Counterplate	Steel	GB
	(5)	Nut	Sieei	Yellow Zinc Chromate
_				