CATCHES & LATCHES



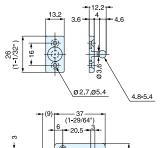
NON-MAGNETIC TOUCH LATCH

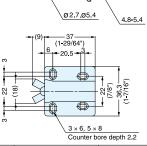




MC-28

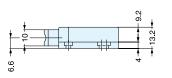






 Push to 	latch/	'unl	atch	٦.
• Touch lo	tab w	ith	flaa	+i n

- vith floating strike allows for easy alignment.
- Note: For overlay door, allow 3 mm (1/8") gap between door and cabinet frame for push space. Pulling door with excessive force without unlatching the unit may damage the mechanism. Constant loading of over 3kgf or excessive pushing or pulling is not recommended.



Item No.	Retaining Force (kg)	Weight (g)	Box (pcs)	Carton (pcs)	Material	Color
MC-28/BLK	3 (6.6 lbs)	15	50	500	ABS	Black

NON-MAGNETIC TOUCH LATCH





• Push to latch/unlatch.

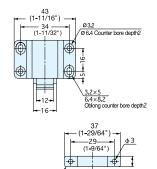
Strong retaining force.

PR-21P/BLK



Retaining Force (kg)

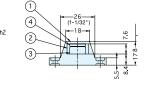
10 (22 lbs)



(5)

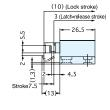
Box (pcs)

100



Part Name

· Push to latch/unlatch.



Finish/Color

) #	1	Housing	ABS	Black	
	2	Slide	Polyacetal		
<u> </u>	3	Arm		Brown	
Carton (pcs)	4	Yoke	Steel	GB	
800 ⑤		Strike		Chromate	

Material

NON-MAGNETIC TOUCH LATCH (SNAP-IN TYPE)

Weight (g)

16.3

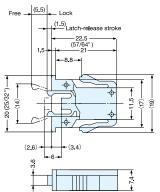


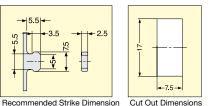
PR-3PK



Item No.

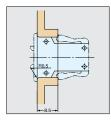
PR-21P/BLK





• Thin design is ideal for tight spaces.

• Strike/counterplate not available.



Item No.	Retaining Force (kg)	Weight (g)	Box (pcs)	Carton (pcs)
PR-3PK	2.2 (4.8 lbs)	2.5	400	4000

Material	Color
ABS	Black