

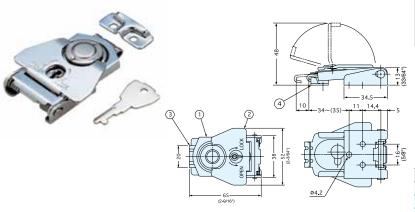
#### **DRAW LATCH**







# P-1040/SS



Carton (pcs)

240

• Lift handle and turn 180° open and close latch.
Stainless draw latch with key.
Note: key changes are not available.



No.	Part Name	Material	Finish
1	Body	304 Stainless Steel	
2	Lever	304 Stainless Steel	Polished
3	Hook 430 Stainless Steel		Polisned
4	Counterplate	304 Stainless Steel	
⑤	Kev	Steel	Nickel

#### **DRAW LATCH**

Weight (g)

105

Box (pcs)

60

Item No.

P-1040/SS

Item No.

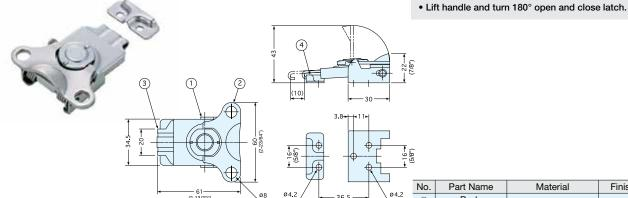
P-102H/SS







P-102H/SS



Carton (pcs)

600

	1	5				
	$\Box$	\	No.	Part Name	Material	Finish
36.5		04.2	1	Body	304 Stainless Steel	
(17710)					1 304 Stairtless Steel 1	

		. a.c.ramo	matoria		
-	1	Body	304 Stainless Steel		
	2	Lever	304 Stairliess Steel	Polished	
	3	Hook	430 Stainless Steel	Polished	
	4	Counterplate	304 Stainless Steel		

### **MINI DRAW LATCH**

85

Weight (g) Box (pcs)

60





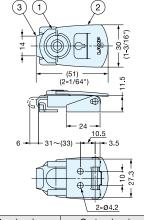


 $\oplus$ 

Lift handle and turn 180° open and close latch.
Small stainless draw latch with key. Note: key changes are not available.

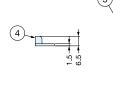
## PN-51





(1-1/16")	4

13 (33/64")



No.	Part Name	Material	Finish	
1,2	Body, Lever		Plain	
3	Hook	304 Stainless Steel		
4	Counterplate			
(5)	Key	Steel	Nickel	

Item No Weight (g) Box (pcs) Carton (pcs) PN-51 50 40 400