# LAMP

# SHELF SUPPORT (W/HOLDER)



# SPH-5



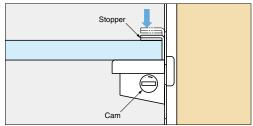
# **Features**

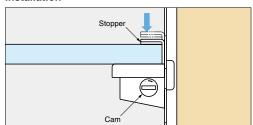
- For SPH Shelf Standard
- Cover is made from synthetic rubber and prevents slippage, making it ideal for use with glass.
- · Reliably quick installation on and disassembly from shelf standards.
- Designed to hold items in place even if exposed to small vibrations.

## Remarks

Suitable glass thickness: 4 - 8 mm

### Installation

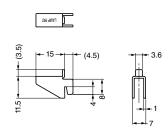




Item Code	Item Name	Material	Finish	Load Capacity/4 pcs		Weight	Box	Carton
120-041-374	SPH-5	Stainless Steel (SUS304)	Satin	1280 N	130 kgf	8 g	100 pcs	1000 pcs

# **SHELF SUPPORT**





# TEST Method 9



**SPH-15** 

## **Features**

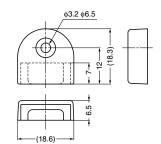
- For SPH Shelf Standard
- Thin profile blends in well with overall design

#### Finish Weight Item Code Item Name Material Load Capacity/4 pcs Box Carton 120-030-665 SPH-15 Stainless Steel (SUS304) Satin 1280 N 400 pcs 4000 pcs 130 kgf 2.6 g

#### **END CAP SP-18E**







## **Features**

For SPH (P.170), SM (P.169), SP (P.166), SPW (P.179).

## **Recommended Screws**

Countersunk head wood screw 3.1

Item Code	Item Name	Colour	Material	Weight	Box	Carton
120-030-214	SP-18E-BL	Black	ABS	1 g	500 pcs	5000 pcs
120-030-215	SP-18E-WT	White	ABS	1 g	500 pcs	5000 pcs

