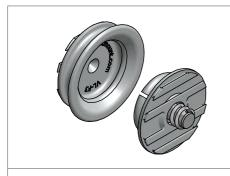


Setting the standard for panel mounting

## **INSTALLATION** GUIDE

## VL-03 Very Low Profile clip set



## USE WITH:

When adhesive (glue) fixing Use in accordance with manufacturers instructions, clean surfaces.



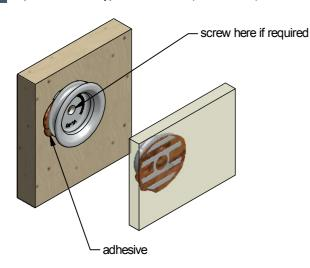
## INSTALL WITH:

VL-CP centre point



**INSTALLATION STEPS** 

1 Exploded view of typical installation (adhesive fix)

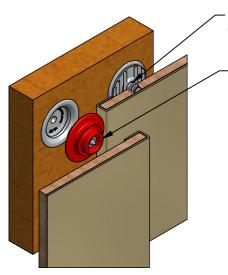


2 Section through installed clip



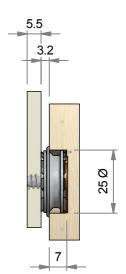
Section through recessed installation

3 Exploded view showing center point marker, install option



screw fix with VL-S3 (or VL-SS3 stainless screw) gives lateral adjustment

 VL-CP centrepoint marks panel for drilling



MORE INFO: Setout Guide TD-02 Product sheet VL-03



18101 Savarona Way Carson, CA 90746 P. (310) 329-6373 F. (310) 329-0819 sales@sugatsune.com www.sugatsune.com