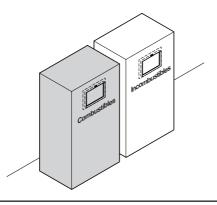
LAMP

AZ-GD231 STAINLESS STEEL SOFT CLOSING FLAP LID SYSTEM Installation instructions

Thank you for selecting our product. Before starting installation, please read this manual thoroughly to ensure correct installation. Please keep this manual at hand for future reference.

ABOUT THE PRODUCT

- Damper allows silent closing of lid.
- Side plates for anti-pinch function.



FOR YOUR SAFE WORK AND CORRECT INSTALLATION

Meaning of symbols



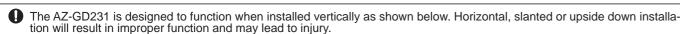
Prohibited



Required



If not followed injury or damage may result.



1 To prevent the risk of the product falling and causing injury, ensure that the AZ-GD231 is securely fastened to a structure with adequate strength.

Do not disassemble nor modify any parts other than those described in this document.

Recommended ambient temperature range is 0 to 40 degrees centigrade.

1 The closing speed of the lid may vary according to ambient temperature . If the product is stored below zero degrees, please store in room temperature for several hours before use.

Parts description

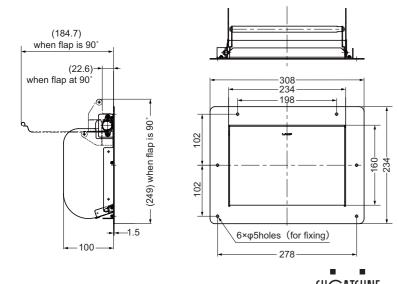
Description	Quantity
Flap lid body	1
Warning sticker	1
Cover caps	4

Tools needed for assembly

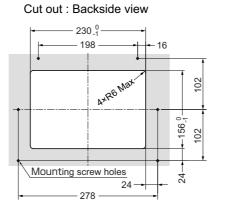
- Edge tape
- Screws (not provided)

Choose the suitable length according to the material to be mounted. Recommended screw: 4mm tapping screw · · · · · 6 pcs

Dimension drawing



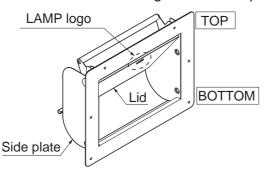
Cutout dimensions



Installation procedure

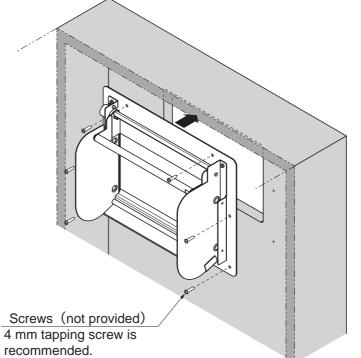


Make sure that the LAMP logo is at the top.



2 Stick the edge tape around the hole. Edge tape (not provided)

- (1) Fasten the unit with six screws.
- (2) Make sure that the final assembly is securely fastened.

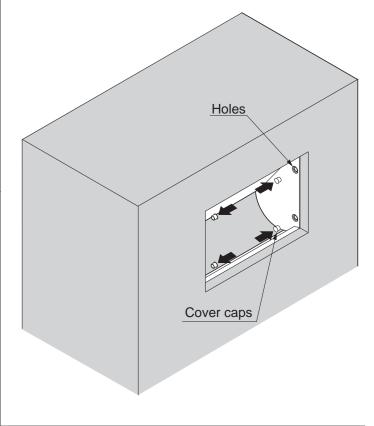




Slowly open and close the lid completely a few times in order to ensure correct operation.



Cover the holes with the provided cover caps.



6

Paste the warning sticker in a visible position to avoid any injury when using the lid.



Phone: +49 211 53812900 E-mail:sales@sugatsune.eu

SUGATSUNE KOGYO (UK) LTD

SUGATSUNE EUROPE GmbH

ISO9001(Japan Offices and Sugatsune America) and ISO14001(Chiba Production division and Logistics center), certified.

Guangzhou, CHINA E-mail:lamp@sugatsune.com.cn Phone: +86 20 6639 3552

SUGATSUNE KOGYO INDIA PRIVATE LIMITED SUGATSUNE CANADA, INC. Mumbai, INDIA Phone: +91 22 28314490/91 E-mail:sales@sugatsune.in

SUGATSUNE AMERICA, INC California, USA

Phone: +1 310 329 6373 E-mail:sales@sugatsune.com

Chicago, USA Phone: +1 312 461 1081 E-mail:chicagoshowroom@sugatsune.com

Phone: +1 514 312 5267 E-mail:support@sugatsune.ca

2018 08 1252-1